41 ft 2009 Grand Banks 41 Heritage Europa Stabilized, SEQUENCE **US\$695,000**

Essex, Connecticut, United States













Boat	Details	S

Grand Banks Flybridge 2 Make: Class: Cabins: **41 Heritage Europa Fiberglass** 6 Model: Hull Material: Berths: Stabilized 2009 **Pod Drive** 1 Year: Drive Type: Heads: 41 ft 5 in 15 ft 8 in Diesel Fuel Type: Length: Beam:

Price: US\$695,000 Boat Location: Essex, Connecticut, United Max Speed: 22 km

States

Condition: Used Name: SEQUENCE Max Draft: 3 ft 10 in



Leslie Quarrier | Essex Yacht Sales

Dauntless Shipyard, Essex, Connecticut, United States

Tel: (860) 767-3013 Fax: (860) 760-6797

leslie@essexyachtsales.com

www.essexyachtsales.com

Description

Reduced to \$695,000 for a Summer Sale. SEQUENCE is a 2009 model Grand Banks 41 Europa featuring a two stateroom layout, very spacious salon and large covered aft deck. Fully equipped with twin Cummins QSB 5.9, 425 HP each, (approx 1,815 hrs), Joystick control with Skyhook Station Keeping and Autopilot, ABT-TRAC Stabilizers, E-Plex yacht control and monitoring system, Onan 11.5kW Generator (approx 1,470 hrs). 4-Zone A/C and all new Garmin Electronics in 2022.

The expansive flybridge is easily accessed from a staircase on the aft deck, with two Pompanette helmseats, large Lsettee to starboard, storage below, teak table, port side straight settee. The new Gala tender with Steelhead davit are also aft on the flybridge.

SEQUENCE is a perfect cruiser offering impeccable build quality, easily handled by a cruising couple and highly maintained by her knowledgeable owners. There are many recent upgrades including two new lower Zeus pods.

Information & Features

2009 Cummins QSB 5.9 (Engine 1)

Diesel

Stainless Steel **Inboard Pod Drive** Type: Drive Type: Propeller

Material:

425 hp Power: Fuel Type: 1815 4 Blade Hours: Propeller Type:

2009 Cummins QSB 5.9 (Engine 2)

Stainless Steel Inboard Drive Type: **Pod Drive** Propeller Type:

Material:

Diesel 425 hp Fuel Type: Power: 1815 Propeller Type: 4 Blade Hours:

Dimensions

46 ft 5 in 21 ft 6 in LOA: Max Bridge

Clearance:

37 ft 11 in 3 ft 10 in LWL: Max Draft:

15 ft 8 in Deadrise At 17.5° Beam:

Transom:

Weights

40,200 lb Displacement:

Speed

Cruising Speed: 17 kn 22 kn Max Speed:

Tanks

500 gal Plastic Fuel: 200 gal Plastic Fresh Water: 51 gal Plastic Holding:

Accommodations

Double Berths: 1 Heads: 1

Twin Berths: 2
Cabins: 2

Overview

With a wide 15' 8" beam and outstanding visibility from the helm and throughout the main deck, the 41EU feels far more open and expansive than other boats of this size. Contemporary fabrics and fixtures combine with teak cabinetry for an elegance and style.

The spacious well-equipped galley is forward of the Salon. The galley offers expansive views and an extensive Corian countertop workspace, with the refrigerator and microwave positioned under-counter. An abundance of smartly designed storage lockers and drawers securely stow dishes, flatware, cookware and all supplies.

The Salon features generous seating around an inlaid teak table. This living space opens aft to a Cockpit, at the same level, that is protected from elements by the extended flybridge deck.

Master and Guest staterooms comfortably accommodate two cruising couples. Forward is the comfortable Master Stateroom with centerline queen berth and luxurious en-suite head with separate stall shower. This en-suite head has a secondary entrance from the companionway. The Guest Stateroom to port features two generously sized single berths, each with drawer storage below and reading lights above. These two berths can easily convert to one large double berth. Two portlights and an overhead hatch provide abundant light and ventilation, as well as the Heat and A/C.

The Flybridge is comfortable and spacious with full instrumentation, two helmseats, settees, table and davit with tender located aft.

The vessel is easily run from the flybridge or lower helm station, both with dual Cummins Smartcraft Displays, with Joystick Control, Skyhook Station Keeping and Autopilot. The lower helm is on a raised platform which provides exceptional visibility. There is a helm door to the starboard deck for easy docking.

Salon

- Door, sliding, aft (fiberglass/teak), with Phantom screen door
- · Reading lamps, chrome-plated
- Port L-shaped Settee, approx. 84" x 44", with storage below
- Starboard Settee, Approx. 78" x 21" with storage below
- Salon Settee Cushions reupholstered in Ultraleather; Color: neutral/taupe
- Table, Teak 46" long w/fold-down leaves (15" tor 30" wide) withstorage below
- 32" Samsung TV
- A/C and Heat Control
- Pleated Drapes
- Ottoman
- · External Textilene window covers

Lower Helm

- · Bench seat, starboard helm, double wide with footrest
- · Helm door, fiberglass/teak, starboard with Phantom screen door
- Electronics console Ultraleather and Teak
- Full instrumentation
- Ship's wheel, stainless steel, Teak-rimmed
- · Weems and Plath Brass Chronometer, Barometer, and Thermometer/Hygrometer

Galley

- · Icemaker under helm
- · Countertop, Corian, with backsplash guard and varnished teak fiddles
- (2) lined Cutlery storage lockers
- Extensive tableware and cookware storage drawers with pin boards to hold items securely in place
- Princess Gourmet Euro Kera 3-burner cooktop
- Sharp Carousel Microwave/convection oven
- · Powered exhaust vent
- · Very Large Locker, corner storage
- · Pull-out Glasses storage
- Locker, top-loading storage 14" x 14" x 16:"
- Coolmatic MDX-110 Refrigerator/Freezer, front opening
- · Sink, stainless steel single bowl Grohe Faucet, w/additional filtered drinking water faucet
- Double Trash storage bins, built-in
- · A/C and Heat Control

Master Stateroom

- Island Berth (78" long x 59" maximum width)
- · Hanging locker, cedar-lined
- (2) Reading lights
- OceanAir Blinds/Screens
- Overhead Hatch
- A/C and Heat Control

Head

- · Countertop, Corian, with undermounted Corian sink
- · Exhaust blower, DC
- Faucet, single lever
- · Shower stall, separate with fiberglass shower pan
- · Shower with drain pump, DC
- · Head, SeaLand electric MSD Type III with Holding Tank

Guest Stateroom

- Twin Berths 79" Ion x 27" wide, foam mattress, with filler to convert to single large berth 70" wide
- · Hanging locker, cedar-lined
- (2) Reading lights
- · OceanAir Blinds/Screens
- · A/C and Heat Control

Interior

- · Bulkheads, teak-faced,
- · Cabin doors with lock sets
- · Cabinet furniture, teak-faced
- Curtains
- Deck hatches with locking arms in forward cabins
- Dimmers, E-Plex digital throughout
- · Drawers, Teak-faced
- · Grab rails
- · Teak and stainless steel fittings
- · Hardware, stainless steel and chrome
- · Headlining, tucked vinyl panels
- · Hull ceiling, teak
- · Indirect overhead lighting
- · Portholes, stainless steel and screens
- · Sole, Teak and Holly
- · Steps with rubber traction strips

Lower Utility Room

- Large room approx 80" x90"
- · Lockers, storage
- Sole, gelcoat with non-skid finish
- Foldaway Staircase, stainless steel w/teak treads
- Fuel Tank gauges with level indicators (sight gauges)
- · Walls, Formica
- Work-bench 90" x 20"
- SnoMaster Expedition Two compartment Refrigerator/Freezer to starboard, approx. 3 cubic feet, with remote temperure monitor
- Spendide 2100 Washer/Dryer combo unit to port
- 80" rail for hanging clothes

Cockpit/Aft Deck

- Decking, teak at aft cockpit only. non-skid on side and foredeck
- · Transom, teak-faced
- · Courtesy lights, LED
- · Engine room access, pneumatic
- Lockers, self-draining
- · Lockers,
- Easy Stairs to Flybridge with twin hand rails, teak stair treads
- · Sliding hatch to Flybridge
- · Swim ladder, undermount
- · Swim platform, teak-faced Transom door, hinged
- Transom shower with retractable hose, hot/cold

Upper Helm and Flybridge

- Dark Blue Canvas on Flybridge: Bimini Top, seat covers, console cover, table cover
- (2) Pompanette Helmseats, pedestal mount
- Steelhead SM800R Davit/Crane
- Gala Model V330 10' 10" model V330 Alum. RIB Tender w/ Steering Console (new 2020), Custom cover and lifting sling
- 30HP Honda OB (new 2020)
- · Chart lockers, port and starboard
- Compass with light, 4"
- · Courtesy lights, LED
- · Electronics console, molded fiberglass with high gloss teak
- Fabrics for seat cushions, vinyl (2) Helmseats, Pompanette, pedestal mount
- · Locker for under console storage
- Port Settee approx. 62" long with molded fiberglass with storage below
- Starboard aft large L-shaped Settee, approx 76" x 40", molded fiberglass with storage below
- Ship's wheel, stainless steel
- Table, teak with stainless steel pedestal, triangular approx 41" x 36"
- · Venturi Windshield, tinted plexiglass with stainless steel mounting brackets
- Buffet wih storage below, can be converted to a grill and/or wet bar with additional refrigerator

Electronics

- Garmin 8616 XSV 16" chart plotter weith sonar (new 2022)
- Garmin GXM 54 satellite antenna for weather/SIRIUS XM radio (new 2022)
- Garmin B265 1kW through hull transducer (new 2022)
- Garmin 8616 16" chart plotter (new 2022)
- Garmin GMR 24" 4kW radar with 48NM range (new 2022)
- Garnin GNX Wind Pack with GNX 20 displlay (new 2022)
- Garming GNX 120 large fomat 7" display (new 2022)
- NMEA 2000 network (new 2022)
- (2) ICOM VHF Radios Model IC-M424G, (1) at each helm
- · Mercury Marine Precision Pilot Autohelm
- · E-Plex Touchscreen Switching for all house systems, with back-up manual breakers
- FLIR Night Vision Camera
- FLIR controller (new 2022)
- Raymarine Engine Room Camera & Cockpit Camera
- Zeus System with Joystick control, Skyhook Station Keeping and Autopilot
- KVH Trac Vision M3DX Satellite TV Receiver & Antenna
- Cradlepoint receiver/modem/router model IBR 1100. (Requires SIM card)
- Fusion 6.5" Marine 2-way Speaker
- · Compass 4" at both Helms
- 32" Samsung Flatscreen Smart TV, NEW 2021
- Entertainment Center in Salon with Stereo/CD/DVD/iPod input System and (4) Speakers
- · Weems and Plath Ship's Barometer and Chronometer
- · Video cameras for aft view and engine room

Engines and Mechanical

- Twin Cummins QSB 5.9 @ 425hp each; port S/N 46764933, appox.1,815 hours, starboard S/N 46764939, approx. 1,815 hours
- Exhaust systems overhauled 2022
- Pods LH Series, (both port and starboard new 2022: port 60 hours, starboard 36 hours)
- · Pod electronics cooling sytems overhauled 2022
- ABT-TRAC Stabilizers, Upgrade; July, 2021 maintenance including new seals & hydraulic system updates Ball valve on thru hulls above waterline, chrome bronze
- · Drip pans under engines
- · Cummins electronic control system
- Engine raw water intake strainers
- · Engine room sound insulation with vinyl loaded barrier film
- · Exhaust system, underwater outlet, custom outlet cowling and idle bypass muffler
- Fire extinguishing system, with engine, generator, blower shut down and override control: Fireboy FE-241
- Fresh water outlet in engine room
- · Fresh water tank, Rotomolded plastic, with level indicators
- Fuel Filters/Water Separators: Racor 900MA on each engine (duplex) and generator (single)
- · Fuel tanks, with sight gauge level indicators
- Fuel polishing system: ESI CFS-1000 FRE-RF
- · Oil change system
- Gas/water separator on generator exhaust system for quiet exhaust
- · Holding tank, Rotomolded plastic, with remote level indicators
- Propellers, counter rotating, stainless steel (included in Zeus)
- Sole, engine room, molded FRP in non-skid pattern
- Steering, electric/hydraulic (integral with Zeus)
- Water heater
- A/C and Heat

Electrical

- Onan e-QD Series 11.5kW Generator with sound shield, 240V, S/N G070082009, approximately 1,470 hours
- 4-Zone Air conditioning and Heat: reverse cycle (2) MarineAir VTD 16k 16,000 BTU units in Salon, (1)
 MarineAir VTD 10K 10,000 BTU unit in Master Stateroom and (1) Dometic DTU8 8,000 BTU unit in Guest Stateroom
- · Air horn, electric
- · Alarm and indicator panel, each station
- Batteries: All AGM, with boxes, lids and straps:
- (2) 8D engine starting
- (3) 8D house
- 2D generator starting
- · Battery condition indicator
- · Battery disconnect remote relay system
- · Battery switch, emergency paralleling
- (1) Bilge pump, emergency, DC
- (3) Bilge pumps, automatic: Rulemate 2000 12V DC
- Carbon monoxide detector in sleeping areas and Salon
- · Engine room blowers, DC
- Engine room lights, DC, LED
- Engine start/stop, two stations, emergency stop in engine room
- · Entertainment system, Pioneer stereo
- FLIR Camera
- Freshwater system, pressurized
- DC Galvanic isolator: ProSafe Zinc saver 60
- Inverter/Charger, Mastervolt Mass Combi 12V or 24V/2000W-100, with remote panel
- 110V Outlets throughout, with GFCI protection in Galley and Head
- · 12V DC Outlets, at flybridge, galley and utility room
- Running/Navigation lights, LED
- Shorepower inlet, aft, 50-amp with 75-ft. Cablemaster Shore Power Cable
- · Windshield wipers, DC with speed control, auto park and freshwater wash
- Wiring marine-grade tin-plated copper

Construction

- Bootstripe, painted Awl-Grip
- Full length keel, extends below running gear for protection
- · Gel-coated fiberglass exterior
- Gel-coated fiberglass with cross-linked PVC foam core for deckhouse and bridge
- Hull liner and structural grid system finished gelcoat. This provides a high-gloss, easy clean finsh for all interior spaces including the spotless engine room.
- Molded quarter guard with stainless steel rubrail
- · Vacuum Infusion Process fiberglass Hull, Deck and Flybridge, with Vinylester resin

Hull and Deck

- Flybridge Canvas Package: Bimini Top, seating covers, Console cover, Table cover
- Full set Textiline window covers for Salon
- LofransTigres Horizontal Windlass, 12V DC with remote
- Anchor chain locker,self-draining
- Anchor platform, stainless steel, double stainless steel rollers Bulwark caps, teak
- · Anchor: Manson 60 lb with all chain rode
- · Anchor: Danforth 20 lb (2021) with chain leader and line
- Chocks, stainless steel with top loading line access
- · Deck fills: diesel fuel, water and waste pump-out
- Docklines
- · Engine room vents, self-draining, with circulation fans
- Fenders
- · Flagstaffs with holders, bow and stern
- Foredeck lockers, port and starboard
- · Foredeck seat, molded with cushion
- Gala 10' 10" model V330 Aluminum RIB Tender w/ Steering Console (New 2020), Custom cover, lifting sling
- 30HP Honda OB New 2020)
- Steelhead SM800R Davit (800 lb)
- · Grab rails, stainless steel
- · Mast, aluminum, hinged
- · Mooring cleats, stainless steel
- · Navigation light boards, teak
- (3) Boarding gates at port, starboard and aft, Grand Banks Step plates at rail gate openings
- Safety rails, stainless steel w/intermediate tube
- Trim tabs actuators, integral with pods (replaced 2022)
- · Vents, utility room
- Windows, tempered glass, fritted, bonded, flush installation
- · Windshield, center opening, stainless steel frame, tempered glass

Highlights

- All new Garmin Electronics at Upper rand lower Helms (2022)
- Pods New LH series (new 2022)
- Utility Room Secondary Refrigerator/Freezer
- Utility Room Washer/Dryer
- Gala 10' 10" model V330 Alum. RIB Tender w/ Steering Console (New 2020) Custom cover and lifting sling
- 30HP Honda OB (New 2020)

Upgrades

2023

- · Brightwork refinished
- · Swim Platform refinished

2022

- Full Garmin Electronic Suite at upper and lower helms
- · Port and Starboard Lower pods replaced
- · Bottom paint
- WiFI Router

2021

- Exterior Window Sunshades/Covers windshield and both sides (Textilene White)
- · FLIR Camera Serviced
- New Samsung 32" flatscreen Smart TV
- Secondary (stern) Anchor and mounting bracket (20 lb. Danforth galvanized w/rode & chain)
- (2) Stern Rail Mounted Rod Holders
- Polyform A-4 Fender Ball
- · Cummins Engines, Generator full service / maintenance
- Zeus Pods full service / maintenance
- A/C serviced/checked/cleaned
- New Bottom Paint (feather sanded, 2 coats Micron Extra)

2020

- Tender Gala 10' 10" model V330 Alum. RIBTender w/ Steering Console, Custom cover and lifting sling Tender
 Motor 30 HP Honda model BF30D3LRT
- Stern platform refinished & varnished
- Steelhead SM800 Davit/Crane re-mounted

2019

- Main Salon Settee Cushions reupholstered in Ultraleather (neutral/taupe)
- · Main Salon through Galley custom carpet (neutral/taupe)
- Phantom (insect) Screens (Pilothouse door and aft Salon door)
- Two padded folding deck chairs
- Hot water heater
- (3) AGM 8D House batteries

2018

- · Custom Linens: sheets, blankets, bedding
- · Cradlepoint cellular WiFi system

Safety

- (1) Type I PFD
- (6) Type II PFD
- Taylor Made Foam Ring Buoy 20" with Grab Line
- Lazilas MOB System
- Weems and Plath C-1001 SOS Distress Light/Electronic Flare

Exclusions

Exclusions to inventory shall be personal possessions plus any items not specifically mentioned in the above inventory.

Disclaimer

The Company offers the details of this vessel in good faith but cannot guarantee or warrant the accuracy of this information nor warrant the condition of the vessel. A buyer should instruct his agents, or his surveyors, to investigate such details as the buyer desires validated. This vessel is offered subject to prior sale, price change, or withdrawal without notice.



Port Settee and Dining Table



Starboard Settee



Lower Helm, Helm Door with Phantom Screen



Lower Double Helm Seat



Uncluttered Lower Helm



Lower Helm Station



Large Galley Counter




Pull-out Storage for Small Items



Pulled Out Storage Racks



Lined Silverware Compartments



Customizable Dinnerware Drawers



Gleaming Microwave/Convection Oven



Spotless Icemaker



Spotless Refrigerator/Freezer



Lovely Master Stateroom



Master Stateroom



Master wDirect Access to Head and Shower



Luxurious Head and Vanity



Fully Enclosed Shower



Twin VIP/Guest Stateroom, Converts To Double



Spacious Aft Deck



Easy Stairs and wide, safe, Side Decks



Captain and Mate's Seats



Upper Helm



Spacious Flybridge for entertaining




Flybridge looking aft, Table and Settees



800 lb Steelhead Davit and Tender



Gala RIB Tender with 30HP Honda OB



Massive Hawsepipes and Cleats



Windlass and Anchor Roller



Twin Boarding Gates with GB Step Plates



Utility Room Washer/Dryer, and Storage



Utility Room (2) Compartment Freezer



GB Attention to Detail in a Hinge and Screws



GB Attention to Detail in a Door Handle



Engine room looking aft



Well maintained engine



Upper pod



Generator



Mast with Radar and SAT TV



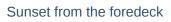
Twilight cruise



Galley at night



Galley at night









SEQUENCE Grand Banks 41EU